# U-Boost NAS: Utilization-Boosted Differentiable Neural Architecture Search

Ahmet Caner Yüzügüler<sup>®</sup>, Nikolaos Dimitriadis <sup>®</sup>, and Pascal Frossard <sup>®</sup>

EPFL, Switzerland {firstname.lastname}@epfl.ch

Abstract. Optimizing resource utilization in target platforms is key to achieving high performance during DNN inference. While optimizations have been proposed for inference latency, memory footprint, and energy consumption, prior hardware-aware neural architecture search (NAS) methods have omitted resource utilization, preventing DNNs to take full advantage of the target inference platforms. Modeling resource utilization efficiently and accurately is challenging, especially for widely-used array-based inference accelerators such as Google TPU. In this work, we propose a novel hardware-aware NAS framework that does not only optimize for task accuracy and inference latency, but also for resource utilization. We also propose and validate a new computational model for resource utilization in inference accelerators. By using the proposed NAS framework and the proposed resource utilization model, we achieve  $2.8 - 4 \times$  speedup for DNN inference compared to prior hardware-aware NAS methods while attaining similar or improved accuracy in image classification on CIFAR-10 and Imagenet-100 datasets.<sup>1</sup>

Keywords: Hardware-aware neural architecture search, DNN inference, hardware accelerator, resource utilization

# 1 Introduction

Deep neural networks (DNN) have drastically evolved in recent years to push the limits in numerous computer vision tasks such as image recognition, object detection, and semantic segmentation [14, 20]. To reach state-of-the-art performance, today's DNN models contain hundreds of layers to boost their performance. However, this comes at the expense of high computational complexity, which often leads to long inference latency in resource-constraint settings (e.g., mobile devices) [31, 34]. It therefore becomes important to co-optimize model accuracy with inference runtime metrics, which is an important area of research in the design of effective DNN architectures [34].

The effective usage of hardware resources (i.e., hardware utilization) in target inference platforms may vary depending on the architecture of a DNN model (e.g., layer types or channel dimensions). For instance, the depthwise convolution operation, which is popularly used in DNNs, has been shown to reduce

<sup>&</sup>lt;sup>1</sup> Source code is available at https://github.com/yuezuegu/UBoostNAS.

the hardware utilization down to 1% in inference platforms [13]. Likewise, the channel and filter dimensions of DNN layers also have a significant impact on hardware utilization due to mismatches between DNN dimensions and target inference platforms [9, 30]. As a result, unoptimized DNN models unfortunately run on inference platforms with low hardware utilization, hindering their performance (FLOPS/s) and increasing the latency. For example, average FLOPS/s utilization in Google's TPUv4 accelerator is 33% [17], which results in about three times slower inference than what could be achieved with a fully-utilized platform.

Prior works have proposed hardware-aware neural architecture search methods to co-optimize model accuracy and hardware performance metrics [32]. These methods use latency [34, 35, 37], energy consumption [41], or memory footprint [26] as the hardware performance metrics, which allows to improve the computational efficiency of the DNN architectures. However, no prior work uses hardware utilization as an optimization objective, which leads to DNN models with low efficiency in inference platforms. Moreover, prior hardware-aware NAS methods rely on either "black-box" hardware models, where these metrics are measured in physical devices and stored in look-up tables, or simplistic models such as roofline [13, 23] to estimate the hardware performance metrics of the target inference platforms. Unfortunately, these models are impractical, have limited precision, or are non-differentiable, which hinders their effective use in NAS methods.

While prior hardware-aware NAS frameworks mostly focus on inference latency (i.e., execution time in terms of seconds), we argue that this does not necessarily lead to effective usage of hardware resources (i.e., percentage of processing elements actively used during computation) at the inference platforms. Therefore, we propose a NAS method that co-optimizes hardware utilization along with model accuracy and latency. To do so, we develop a hardware utilization model for inference platforms and use it to estimate the hardware utilization while searching for the optimal DNN architecture in image classification tasks. Moreover, we provide a smooth relaxation for the proposed utilization model to allow differentiable NAS, which is orders of magnitude less costly than other NAS methods. To the best of our knowledge, this is the first work that addresses hardware utilization in DNN inference using neural architecture search. We demonstrate through extensive experiments and hardware simulations that DNN models produced by our proposed NAS method run  $2.8-4\times$  faster in target inference platforms compared to prior hardware-aware NAS methods that are agnostic to resource utilization.

In this paper, we make the following contributions:

- We show that hardware utilization in DNN inference is sensitive to layer types and dimensions of the architecture, and that fine-tuning a DNN architecture may significantly improve hardware utilization while maintaining the model accuracy.
- We propose a computational model for hardware utilization in modern inference platforms that estimates the measured utilization with significantly

higher accuracy compared to prior models. We also provide a smooth relaxation of the proposed computational model to enable gradient-based optimization.

- We propose a differential neural architecture search framework that does not only optimize for task accuracy and inference latency, but also resource utilization at target inference platforms.
- We perform image classification experiments on the CIFAR-10 and Imagenet-100 datasets as well as detailed hardware simulations to show that the proposed utilization-aware NAS method significantly improves the hardware utilization and inference latency on typical computer vision tasks.

# 2 Related Work

Neural architecture search methods aim to automate the design process for DNN architectures that can achieve high accuracy on the given machine learning tasks with low latency and improved efficiency in target inference platforms. In fact, recent work has shown that DNNs produced with hardware-aware NAS methods outperform the hand-crafted DNNs in terms of accuracy and latency [34]. However, NAS methods require vast amounts of computational power, which motivates researchers to study more efficient methods.

Early versions of NAS methods used reinforcement learning [28, 34, 44, 45], evolutionary algorithms [26, 29], and Bayesian optimization [3]. However, such methods operate on a discrete search space and require vast amounts of computational resources, as they need to perform many trials while searching for an optimal architecture in an exponentially-increasing hyperparameter space. To mitigate the prohibitive cost of architecture search, many techniques such as weight-sharing [28] and one-shot NAS [2] have been proposed. While these techniques reduce the cost of each trial by allowing to reuse trained parameters, they still require many trials to find the optimal DNN architecture.

Recent works proposed differentiable NAS methods [4, 5, 24, 27, 38, 40] to optimize DNNs both at microarchitecture [25] and macroarchitecture [37] levels using gradient-based algorithms. In these methods, a continuous relaxation is applied to the categorical decisions using a set of trainable weights (i.e., architectural parameters). Because differentiable NAS methods use the information from gradients with respect to the architectural parameters during training, they achieve faster convergence than their non-differentiable counterparts. Moreover, Wan et. al. [35] introduced a differentiable masking technique, which allows to fine-tune channel dimensions and improve the resulting DNN's accuracy.

NAS methods have also been proposed towards optimizing additional performance metrics along with task accuracy, such as hardware related ones. To that end, prior works focused on accelerating inference on resource-constrained target platforms and proposed hardware(platform)-aware neural architecture search [33, 34, 35, 37, 42]. This type of NAS methods typically use a multi-objective loss function that includes terms for the model's predictive accuracy (e.g., crossentropy) and hardware performance metric (e.g., latency or energy). While the accuracy term is easily calculated based on the given task using a validation dataset, the hardware performance metric depends on multiple variables such as the DNN architecture and the hardware specifications of the target platform, making its accurate estimation complex and leading to various proposed techniques. Early versions of hardware-aware NAS used real-time measurements from inference platforms [34, 41]. However, this approach is not practical because it requires the physical devices to be accessible during architecture search. More recent hardware-aware NAS methods consider the target hardware as a blackbox [9, 33, 35, 37], where a look-up table stores hardware measurements for all possible combinations of architectural decisions. This technique is also impractical because the number of required measurements grows combinatorially with the number of hyperparameters in the search space and the resulting models are not differentiable; therefore, they are not eligible to be used in differentiable NAS methods, which are among the most effective NAS methods.

To make the hardware performance metric differentiable, prior work proposed to use surrogate models such as linear regression [39] or neural networks [8]. However, such models require large numbers of samples for training and are hard to interpret. Some prior works also exploit the fact that a DNN's total latency is equal to the sum of individual layers' latency to obtain a differentiable latency model [33, 35, 37]. While this approach allows making inter-layer optimizations (e.g., which layers to keep or discard), it does not allow for intra-layer optimizations (e.g., operator type and channel dimensions); thus, they do not offer a complete solution. Other prior works proposed analytical hardware models, which estimates the hardware performance metrics using a cycle-accurate model [26] or a roofline model [13, 23]. However, those models consider only memory bottlenecks, ignoring the other major sources of underutilization (e.g., dimension mismatches), leading to significant discrepancies between the estimated and actual values of runtime measurements. Unlike previously proposed hardware models, our novel analytical model for hardware utilization offers accurate estimation of the utilization in inference platforms while allowing gradient descent to perform both inter- and intra-layer optimizations in the NAS solution.

# 3 Modeling Resource Utilization in Inference Platforms

Prior hardware-aware NAS frameworks optimize DNN architectures solely for inference latency, leading to poor resource utilization. For instance, such hardwareaware NAS frameworks can easily reduce the inference latency by limiting the number of layers in DNN architectures but can not improve hardware utilization unless specific characteristics (e.g., operator types, channel dimensions) of the layers are taken into consideration while performing the architecture search. We adopt a different approach and use both latency and utilization as optimization goals along with task accuracy. Modeling hardware utilization is, however, challenging especially for specialized hardware architectures such as systolic arrays [22], which are widely used in DNN inference platforms (e.g., Google TPU [18] or Tesla FSD chip [1]) due to their unique dataflow patterns. In this section, we first

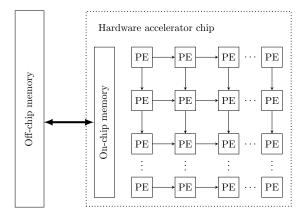


Fig. 1: Illustration of an array-based hardware accelerator.

briefly explain these dataflow patterns, and then introduce a novel utilization model for such accelerators.

## 3.1 Dataflows on hardware accelerators

Matrix multiplication operations constitute the vast majority ( $\sim 98\%$  [1]) of DNN operations; thus, inference platforms adopt array-based architectures [1, 6, 18, 30]. Fig. 1 depicts a typical array-based hardware accelerator, which consists of an array of processing elements (PE), on-chip, and off-chip memory. Unlike general-purpose CPU and GPUs, PEs in such architectures can easily share data between each other through an on-chip interconnection, which allows them to perform matrix multiplication with high efficiency and minimum delay.

While there exist various mapping and dataflow schemas to perform a matrix multiplication on an array-based architecture [6], without loss of generality, we assume one of the most commonly used dataflow in this paper, namely weight stationary [18]. In this dataflow, the accelerator first loads model weights and activations from an off-chip memory, and stores them on the on-chip memory. Then, the weight matrix is first spatially mapped onto the two-dimensional array, the activation matrix is streamed along the PE rows, and partial sums are accumulated along the PE columns [18]. The partial sums that are obtained at the last PE row correspond to the results of the matrix multiplication. The final results are either stored in the on-chip memory to be used in next layers, or written back to the off-chip memory.

While theoretically allowing faster multiplication, array-based accelerators in practice often suffer from low resource utilization due to unoptimized DNN architectures. For instance, the average utilization of Google's TPUv1 and TPUv4 are 20%[18] and 33%[17], where the leading source of underutilization is the mismatches between DNN layer and array dimensions. In such cases, the accelerator can run only at a fraction of its processing capacity (FLOPS/s), resulting

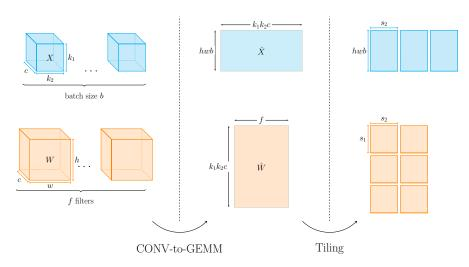


Fig. 2: Mapping stages for CONV operations onto array-based architectures.

in slower execution and longer runtime. Hence, it is crucial to optimize DNN architectures in a way to improve the target platform's resource utilization, which will allow faster DNN inference. To that end, we argue that resource utilization must be addressed while designing DNN architectures with NAS.

## 3.2 Proposed utilization model

To be processed on an array-based accelerator, a DNN layer is first converted into a general matrix multiplication (CONV-to-GEMM) [16] and then tiled to match the dimensions of the array of processing elements. Fig. 2 illustrates the CONV-to-GEMM conversion and tiling processes. Let us consider the following convolutional operation:

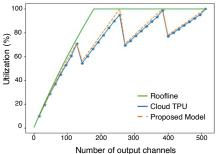
$$Y_{h \times w \times f \times b} = X_{h \times w \times c \times b} * W_{k_1 \times k_2 \times c \times f} \tag{1}$$

where h and w are the input image sizes, c is the number of input channels, b is the batch size,  $k_1$  and  $k_2$  are kernel sizes, and f is the number of filters, assuming a stride of 1. The matrix multiplication equivalent to the convolution operation is:

$$\hat{Y}_{hwb\times f} = \hat{X}_{hwb\times k_1k_2c}\hat{W}_{k_1k_2c\times f} \tag{2}$$

where  $\hat{X}$ ,  $\hat{W}$ , and  $\hat{Y}$  are obtained by rearranging the dimensions of X, W, and Y.

Let us consider the mapping of this matrix multiplication operation onto the array of processing elements with  $s_1$  rows and  $s_2$  columns. Since such an array can process a matrix with a maximum size of  $s_1 \times s_2$ ,  $\hat{X}$  and  $\hat{W}$  must be divided



Number of output channelsFig. 3: Measured utilization on CloudFig. 4: 1TPUv2 versus predicted utilizationexact ofwith roofline and the proposed model.proxim

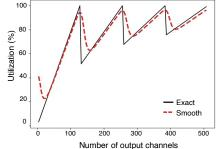


Fig. 4: Proposed utilization model with exact ceil function and its smooth approximation using the generalised logistic function.

into smaller tiles. The multiplication operation with the tiled operands is:

$$\hat{y}_{hwb \times s_2}^j = \sum_{i=1}^{I} \hat{x}_{hwb \times s_1}^i \hat{w}_{s_1 \times s_2}^{ij} \tag{3}$$

where  $\hat{x}^i$ ,  $\hat{w}^{ij}$ , and  $\hat{y}^j$  are obtained from  $\hat{X}$ ,  $\hat{W}$ , and  $\hat{Y}$  as follows:

$$\hat{Y} = \begin{bmatrix} \hat{y}^1 \dots \hat{y}^J \end{bmatrix}, \quad \hat{X} = \begin{bmatrix} \hat{x}^1 \dots \hat{x}^I \end{bmatrix}, \quad \hat{W} = \begin{bmatrix} \hat{w}^{11} \dots \hat{w}^{1J} \\ \vdots & \ddots & \vdots \\ \hat{w}^{I1} \dots \hat{w}^{IJ} \end{bmatrix}$$
(4)

where I and J represent the number of tiles obtained from first and second dimensions of the matrix  $\hat{W}$  and they are equal to  $\left\lceil \frac{k_1k_2c}{s_1} \right\rceil^2$  and  $\left\lceil \frac{f}{s_2} \right\rceil$ , respectively. In the computation of the output matrix  $\hat{Y}$ , the number of tile multiplication operations  $(\hat{x}^i \hat{w}^{ij})$  is, therefore, equal to  $\left\lceil \frac{k_1k_2c}{s_1} \right\rceil \cdot \left\lceil \frac{f}{s_2} \right\rceil$ . As mentioned in Section 3.1, we assume a weight stationary dataflow, in

As mentioned in Section 3.1, we assume a weight stationary dataflow, in which the elements of  $\hat{w}^{ij}$  are spatially distributed to the array and  $\hat{x}^i$  are loaded onto the array row by row. Processing a tile operation, thus, takes as many cycles as the number of rows in  $\hat{x}^i$ , namely *hwb*. Multiplying the cycles per tile operation by the number of tile operations, we obtain the total execution runtime (latency) in terms of the number of cycles as follows:

$$\texttt{RUNTIME} = \left\lceil \frac{k_1 k_2 c}{s_1} \right\rceil \left\lceil \frac{f}{s_2} \right\rceil hwb \tag{5}$$

The utilization of processing elements can be simply calculated as the ratio of the average throughput to the peak throughput. The average throughput (i.e.,

<sup>&</sup>lt;sup>2</sup> The ceil function is defined as  $\lceil x \rceil = \min\{n \in \mathbb{Z} : n \ge x\}.$ 

operations per unit time) is the total number of operations performed during the execution time. Using Eq. 5 and the number of multiply-and-accumulate operations required to calculate  $\hat{Y}$ , which is equal to  $hwbk_1k_2cf$ , we finally obtain the utilization as follows:

$$\text{UTIL} = \frac{k_1 k_2 c f}{s_1 s_2 \left[\frac{k_1 k_2 c}{s_1}\right] \left[\frac{f}{s_2}\right]} \tag{6}$$

Consider the case where the convolutional layer's dimensions exactly match the array dimensions:  $k_1k_2c = s_1$  and  $f = s_2$ . Then, Eq. 6 simplifies to a utilization of 1, and the inference platform runs at full capacity. However, if the layer dimensions are slightly increased, for instance  $k_1k_2c = s_1 + 1$ , the ceil function reveals a significant drop in utilization since  $\left\lceil \frac{k_1k_2c}{s_1} \right\rceil = \left\lceil \frac{s_1+1}{s_1} \right\rceil = 2$ , resulting in a utilization of about 0.5. In other words, a slight modification in layer dimensions may lead to a significant change in hardware utilization.

To validate the proposed utilization model and to demonstrate the impact of channel dimensions on hardware utilization, we performed dense and convolutional DNN inference with varying numbers of output channels on a Cloud TPU v2 and measured the runtime and utilization values using Google Cloud's XLA op\_profiler tool. Fig. 3 shows the result of our experiment as well as estimated values with the proposed and roofline [36] models. Because Cloud TPUv2 have an array size of  $128 \times 128$ , we observe significant drops in utilization when the channel dimensions exceed multiples of 128. The roofline model, which accounts only for memory bottleneck, does not capture these drops in utilization, leading to a discrepancy up to 40% between measured and estimated values. The proposed utilization model, however, accounts for the dimension mismatches and is able to estimate the actual utilization value with an error of only up to 2%.

Moreover, hardware utilization also varies significantly across different layer types. For instance, depthwise convolutional layers [31], which are widely used in mobile applications, have only a single filter (f = 1) and perform convolution operations channel-by-channel. As a result, depthwise convolutional layers require matrix multiplications with dimensions equal to the  $hwb \times k_1k_2$  and  $k_1k_2 \times 1$ , which is much smaller than the standard convolutional layers. The small matrix dimensions inherent to depthwise convolution often lead to a hardware utilization as low as 1% [7, 13], which reduces their inference performance in array-based accelerators. In short, hardware utilization is highly sensitive to both layer type and layer dimensions, and their impact must be accounted for when searching for the optimal DNN architecture.

## 4 Proposed NAS Framework

Using the proposed utilization model, we introduce a utilization-aware differentiable NAS framework. In this Section, we first explain how we approximate the proposed utilization model, then we formulate our multi-objective loss function, and finally, we describe the NAS algorithm used to search optimal DNN architectures.

## 4.1 Approximation of the utilization function

The ceil function in Eq. 5 is not differentiable and can only be used as a collection of point estimates. This limits the effectiveness of the neural architecture search and allows only for evolutionary or reinforcement learning methods, which require orders of magnitude more computational resources compared to differentiable methods. For this reason, we use the generalised logistic function to obtain a smooth approximation of ceil function:

$$\operatorname{CEIL}_{smooth}(x) = \sum_{i} \left[ 1 + \frac{\exp\left(-B(x-w_i)\right)}{C} \right]^{-1/v}$$
(7)

where  $w_i$  are intervals between zero and a fixed value; C, B, and v are constants that adjust the smoothness of the approximation. We empirically selected C = 0.2, B = 20, and v = 0.5, which leads to a smooth and accurate approximation of the original ceil function. Fig. 4 show a comparison between the true utilization, denoted as *hard*, and its smooth counterpart. We verify that both hard and smooth utilization models yield peak utilization values at the same channel dimensions. Therefore, we replace the original utilization model with its smooth approximation in the proposed NAS framework.

## 4.2 Multi-objective loss function

Let  $\mathcal{F}$  be the hypothesis class of neural networks that characterizes the search space. The candidate neural network  $\alpha \in \mathcal{F}$  implements the function  $f_{\alpha} : \mathcal{X} \to \mathcal{Y}$ where  $\mathcal{X}$  and  $\mathcal{Y}$  are the domains of the input and the output for our dataset  $\mathcal{D}$ , respectively. Let  $(\boldsymbol{x}, \boldsymbol{y}) \in \mathcal{X} \times \mathcal{Y}$  be a sample. Then the loss function consists of three terms:

$$\mathcal{L}(\boldsymbol{x}, y, \alpha) = \mathcal{L}_{classification}(f_{\alpha}(\boldsymbol{x}), y) + \lambda \cdot \mathcal{L}_{latency}(\alpha) - \beta \cdot \mathcal{L}_{utilization}(\alpha) \quad (8)$$

where  $\lambda > 0$  and  $\beta > 0$  determine the tradeoff between the accuracy, latency and utilization. The classification loss corresponds to cross-entropy, while the latency and utilization terms have been discussed in the previous section.

## 4.3 NAS algorithm

The search algorithm employs a hierarchical search similar to prior work [25, 35]. Concretely, it consists of three stages: microarchitecture search, macroarchitecture search and training of the selected architecture  $\alpha \in \mathcal{F}$ . The first stage searches for layer types and connections using a model of a single cell and fixed channel dimensions. After obtaining the optimal candidate cell, the macroarchitecture stage constructs a model with k sequential cells sequentially and searches for the optimal channel dimensions cell-wise using the Dmasking method [35]. In both stages, each architectural decision (i.e, type of operator in the former and number of channels in the latter) is modelled by a probability simplex of dimension m equal to the number of choices and is parameterized by Gumbel-Softmax [15].

## 5 Experiments

To evaluate the effectivenes of the proposed method, we perform image classification experiments on the CIFAR10 and ImageNet100 datasets and compare our results with prior work. In this section, we first explain our experimental setup, then analyse the characteristics of the DNN architectures obtained with the proposed method, and finally, report and discuss the performance results of our experiments.

Experimental setup We perform experiments on widely used computer vision datasets, namely CIFAR10 [21] and ImageNet100, which is a subset of the Imagenet (ILSVRC 2012) classification dataset [10] with randomly-selected 100 classes. As in prior work [25, 37], the optimal-architecture search stage for both datasets is performed on a proxy dataset, namely CIFAR10. We compare the results of our proposed method against three hardware-aware NAS methods that use FLOPS [12], Roofline [23], and Blackbox [37] models to estimate the latency. In FLOPS baseline, we simply calculate the latency as the number of operations required to perform inference divided by the theoretical peak throughput of inference platform assuming full-utilization. In Roofline baseline, we consider two modes, namely memory-bound and compute-bound. While the compute-bound mode is the same as the FLOPS baseline, in memory-bound mode, we calculate the latency as the memory footprint size divided by the off-chip bandwidth. In Blackbox baseline, we fill a lookup table with latency values for all layer types and dimensions with a quantization of 16 obtained with the hardware simulator, and retrieve these values during architecture search using nearest-neighbor interpolation.

**Search Space** The cell architecture and search space are inspired by the DARTS architecture [25] with a few minor modifications. In all search and training stages, the candidate architecture consists of a preparatory block, k stack of cells, and a fully connected classifier. Each cell is a multigraph whose edges represent different operators, including depthwise separable, dilated, and standard convolutional layers as well as identity and zero operations corresponding to residual and no connections, respectively. Candidate kernel sizes for all convolutional layers are  $3 \times 3$  and  $5 \times 5$ . Each cell has two input nodes connected to the output nodes of two previous cells. Each convolution operation has a stride of 1 and is followed by batch normalization and ReLU activation functions. The channel search space corresponds to a dimension range of 64 to 280 with increments of 8. For CIFAR10, we use a stack of three cells (k = 3), each of which is followed by a  $2 \times 2$  maxpooling layer. To accomodate the increased complexity of ImageNet100, we use a stack of nine cells (k = 9), where only one of every three cells is followed by maxpooling. More details about the search space are given in appendix.

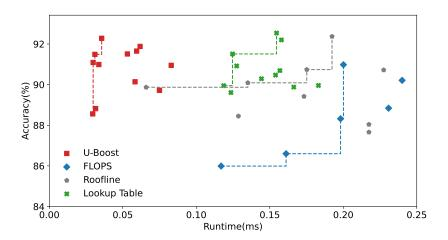


Fig. 5: Experiments on CIFAR10 dataset. Upper left corner is optimal. The dashed lines connect the points in the Pareto Front of each method.

NAS settings During the microarchitecture and channel search stages, the first 80% of the batches of each epoch is used to train model weights, while the last 20% is used to train the architectural parameters using a batch size of 64. The weights are optimized with Stochastic Gradient Descent (SGD) with learning rate 0.05, momentum 0.9 and weight decay 3e-4, while the architectural parameters use Adam [19] with learning rate 0.1. The microarchitecture and channel search stages last 10 and 30 epochs, respectively. To improve convergence, the temperature parameter  $\tau$  of the Gumbel-Softmax is annealed exponentially by 0.95 per epoch from the initial value of 1. For fairness, we use the same NAS algorithm and hyperparameters for all baselines and the proposed method. After the search stages are completed, the selected DNN architecture is trained from scratch. In CIFAR10 experiments, we train the models for 200 epochs with a batch size of 64 using the original image resolution of  $32 \times 32$ . In ImageNet100 experiments, we train the models for 70 epochs with a batch size of 256 using an input resolution of  $128 \times 128$ . For both datasets, we use a preprocessing stage consisting of normalization, random crop and vertical flip.

**Metrics** For all experiments, we report top-1 classification accuracy from the test datasets. Runtime and utilization values are measured by running the DNN models on our custom-made cycle-accurate hardware simulator. Correctness of our hardware simulator is validated against an RTL design of a systolic array architecture. During the hardware simulations, we assumed an array size of  $128 \times 128$  as in Cloud TPUv4 [17] with a 15 MB on-chip memory and an 80 GB/s off-chip memory bandwidth and 1 GHz clock frequency. To quantify the trade-off between accuracy and latency, we calculate the hypervolume score [43], which is calculated as the volume of the union of axis-aligned rectangles from each point

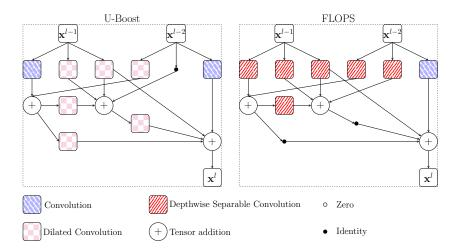


Fig. 6: Visualization of the CIFAR10 cells obtained from U-Boost and FLOPS models during the microarchitecture search stage.

in a Pareto front [11]. We select the reference point to calculate the hypervolume score as the perfect oracle: 100% accuracy with zero runtime. Consequently, lower scores indicate design points that are close to the ideal.

## 5.1 CIFAR10 experiments

To evaluate the proposed method on CIFAR10 dataset, we set the utilization coefficient  $\beta = 1$  in Eq. 8 and vary the latency coefficient  $\lambda \in \{0.1, 0.5, 1, 5\}$  for all baselines to control accuracy-latency trade-off. Fig. 5 shows the accuracy and latency of the DNN architectures found by the proposed method and baselines. We observe that U-Boost significantly improves the accuracy-latency Pareto front with a  $2.8 - 4 \times$  speedup in runtime compared to baseline methods while achieving comparable accuracy. The improvement in the Pareto front is also reflected in the hypervolume metric: U-Boost has a hypervolume of 0.39 whereas FLOPS, Roofline, and Blackbox baselines have hypervolumes of 2.68, 1.86, and 1.47, respectively, corresponding to an improvement in the range of  $3.7 - 6.8 \times$ .

The reason why U-Boost achieves better accuracy-latency Pareto front is mainly because the selected cell microarchitecture and channel dimensions are well-suited for the target inference platform. To validate this insight, we analyze and compare the cell microarchitecture and channel dimensions selected by U-Boost and other baselines. Fig. 6 depicts examples of cell microarchitectures selected by U-Boost and FLOPS baseline. We observe that the cell microarchitecture selected by FLOPS baseline mostly consists of depthwise separable convolutional layers because they require a smaller number of operations. However, these layers run at low utilization at the inference platforms, which increases their latency. By contrast, the cell microarchitecture selected by U-Boost consists

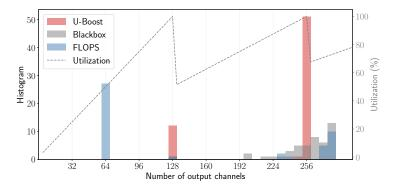


Fig. 7: Histogram of channel dimensions found by U-Boost as well as FLOPS and Blackbox baselines on CIFAR10 dataset.

of standard or dilated convolutional layers because U-Boost is utilization-aware and it chooses layers that run at higher utilization in target platforms, reducing the latency.

Besides the cell microarchitecture, we also analyze the channel dimensions selected by the U-Boost and other baselines. Fig. 7 shows the histogram of channel dimensions selected by U-Boost, FLOPS, and Blackbox baselines. We observe that the channel dimensions selected by FLOPS and Blackbox baselines are mostly concentrated on each end of the search space, which is bounded by channel dimensions of 64 and 280, rather than dimensions that correspond to high utilization. As a consequence, DNN architectures with such layers run at low utilization in target inference platforms. Unlike FLOPS and Blackbox baselines, we observe that the channel dimensions selected by U-Boost are concentrated on either 128 or 256, which are multiples of the array size and correspond to high utilization. As such, the DNN architectures selected by U-Boost run at high utilization, accelerating the inference at target platforms.

#### 5.2 ImageNet100 experiments

To show the effectiveness of the proposed method on a more complex dataset, we also perform a set of experiments on ImageNet100. For this set of experiments, we set the latency coefficient  $\lambda \in \{0.1, 1.0\}$  to control the accuracy-latency trade-off. Table 1 reports the results of these experiments. We observe that FLOPS and Roofline baselines result in poor inference hardware utilization (< 10%) as they estimate hardware performance inaccurately during the architecture search. The second best method in terms of utilization, namely Blackbox, improves the hardware utilization to 69% as it can estimate the hardware performance accurately during the search. Still, around 30% of hardware resources remain unutilized during inference as the Blackbox method can not find the optimal channel dimension since it operates on a discrete search space and is unable to exploit gradient information to successfully navigate the search.

Acc.  $(\%,\uparrow)$ Runt. (ms,  $\downarrow$ ) Util.  $(\%,\uparrow)$ HV  $(\downarrow)$ # Params 0.11.00.11.00.11.00.11.0λ (across  $\lambda$ ) Blackbox 87.5 87.8 4.84.0569.368.549.470.555.5Roofline 86.5 84.0 4.73.56.84.872.213.75.7FLOPS 87.278.46.13.455.53.110814.43.5U-Boost 87.8 87.9 2.21.0591.178.612.747.330.1

Table 1: Experimental results for ImageNet100 experiments. Underlined measurements show best per column ( $\lambda$ ), bold show best per metric. Number of parameters reported in millions.

By contrast, the proposed U-Boost method, which both estimates the hardware performance accurately and uses the information from gradients to find the optimal cell microarchitecture and channel dimensions, achieves inference hardware utilization up to 91%, which is  $1.3 \times$  higher than the second best baseline. Consequently, DNN architectures obtained with U-Boost achieve the best top-1 accuracy (87.9%), which is 0.1%, 0.7%, and 1.4% higher than the best of Blackbox, FLOPS, and Roofline baselines, respectively, while achieving speedups of  $2.1 \times$  and  $3.3 \times$  compared to the second best baselines across  $\lambda$  values. These results reiterate the importance of incorporating and correctly modeling utilization in hardware-aware NAS for computer vision tasks.

# 6 Conclusion

In this paper, we have illustrated the importance of resource utilization in runtime characteristics on target inference platforms. We demonstrated that by optimizing DNN architectures in terms of resource utilization as well as task accuracy and latency, we achieve significant improvement in accuracy-latency Pareto front. We proposed a utilization-aware differentiable NAS method, namely U-Boost. We provided an analytical model for resource utilization in widely used arraybased hardware accelerators, which allows estimating the utilization efficiently and accurately during the architecture search. Through extensive experiments on popular computer vision datasets and detailed hardware simulations, we showed that the proposed U-Boost NAS method achieves  $2.8 - 4 \times$  inference latency speedup with similar or improved accuracy, compared to utilization-agnostic NAS methods. This work highlights the importance of a holistic approach for hardware-aware NAS and the proposed method enables the design of DNNs with improved performance in inference accelerators.

# Acknowledgements

The work of Ahmet Caner Yüzügüler was supported by the Hasler Foundation (Switzerland) and Nikolaos Dimitriadis was supported by Swisscom (Switzerland) AG.

## References

- Bannon, P., Venkataramanan, G., Sarma, D.D., Talpes, E.: Computer and redundancy solution for the full self-driving computer. In: 2019 IEEE Hot Chips 31 Symposium (HCS), Cupertino, CA, USA, August 18-20, 2019. pp. 1–22. IEEE (2019)
- Bender, G., Kindermans, P., Zoph, B., Vasudevan, V., Le, Q.V.: Understanding and simplifying one-shot architecture search. In: Proceedings of the 35th International Conference on Machine Learning, ICML 2018, Stockholmsmässan, Stockholm, Sweden, July 10-15, 2018. Proceedings of Machine Learning Research, vol. 80, pp. 549–558. PMLR (2018)
- Bergstra, J., Bardenet, R., Bengio, Y., Kégl, B.: Algorithms for hyper-parameter optimization. In: Advances in Neural Information Processing Systems 24: 25th Annual Conference on Neural Information Processing Systems 2011. Proceedings of a meeting held 12-14 December 2011, Granada, Spain. pp. 2546–2554 (2011)
- Cai, H., Zhu, L., Han, S.: Proxylessnas: Direct neural architecture search on target task and hardware. In: 7th International Conference on Learning Representations, ICLR 2019, New Orleans, LA, USA, May 6-9, 2019. OpenReview.net (2019)
- Chang, J., Zhang, X., Guo, Y., Meng, G., Xiang, S., Pan, C.: DATA: differentiable architecture approximation. In: Advances in Neural Information Processing Systems 32: Annual Conference on Neural Information Processing Systems 2019, NeurIPS 2019, December 8-14, 2019, Vancouver, BC, Canada. pp. 874–884 (2019)
- Chen, Y., Emer, J.S., Sze, V.: Eyeriss: A spatial architecture for energy-efficient dataflow for convolutional neural networks. In: 43rd ACM/IEEE Annual International Symposium on Computer Architecture, ISCA 2016, Seoul, South Korea, June 18-22, 2016. pp. 367–379. IEEE Computer Society (2016)
- Cho, H.: Risa: A reinforced systolic array for depthwise convolutions and embedded tensor reshaping. ACM Trans. Embed. Comput. Syst. 20(5s), 53:1–53:20 (2021)
- Choi, K., Hong, D., Yoon, H., Yu, J., Kim, Y., Lee, J.: DANCE: differentiable accelerator/network co-exploration. In: 58th ACM/IEEE Design Automation Conference, DAC 2021, San Francisco, CA, USA, December 5-9, 2021. pp. 337–342. IEEE (2021)
- Dai, X., Zhang, P., Wu, B., Yin, H., Sun, F., Wang, Y., Dukhan, M., Hu, Y., Wu, Y., Jia, Y., Vajda, P., Uyttendaele, M., Jha, N.K.: Chamnet: Towards efficient network design through platform-aware model adaptation. In: IEEE Conference on Computer Vision and Pattern Recognition, CVPR 2019, Long Beach, CA, USA, June 16-20, 2019. pp. 11398–11407. Computer Vision Foundation / IEEE (2019)
- Deng, J., Dong, W., Socher, R., Li, L., Li, K., Fei-Fei, L.: Imagenet: A largescale hierarchical image database. In: 2009 IEEE Computer Society Conference on Computer Vision and Pattern Recognition (CVPR 2009), 20-25 June 2009, Miami, Florida, USA. pp. 248–255. IEEE Computer Society (2009)
- 11. Désidéri, J.A.: Multiple-gradient descent algorithm (mgda) for multiobjective optimization. Comptes Rendus Mathematique **350**, 313–318 (2012)
- Gordon, A., Eban, E., Nachum, O., Chen, B., Wu, H., Yang, T., Choi, E.: Morphnet: Fast & simple resource-constrained structure learning of deep networks. In: 2018 IEEE Conference on Computer Vision and Pattern Recognition, CVPR 2018, Salt Lake City, UT, USA, June 18-22, 2018. pp. 1586–1595. Computer Vision Foundation / IEEE Computer Society (2018)
- Gupta, S., Akin, B.: Accelerator-aware neural network design using automl. CoRR abs/2003.02838 (2020)

- 16 A. C. Yüzügüler et al.
- He, K., Gkioxari, G., Dollár, P., Girshick, R.B.: Mask R-CNN. In: IEEE International Conference on Computer Vision, ICCV 2017, Venice, Italy, October 22-29, 2017. pp. 2980–2988. IEEE Computer Society (2017)
- Jang, E., Gu, S., Poole, B.: Categorical reparameterization with gumbel-softmax. In: 5th International Conference on Learning Representations, ICLR 2017, Toulon, France, April 24-26, 2017, Conference Track Proceedings. OpenReview.net (2017)
- Jordà, M., Valero-Lara, P., Peña, A.J.: Performance evaluation of cudnn convolution algorithms on NVIDIA volta gpus. IEEE Access 7, 70461–70473 (2019)
- Jouppi, N.P., Yoon, D.H., Ashcraft, M., Gottscho, M., Jablin, T.B., Kurian, G., Laudon, J., Li, S., Ma, P.C., Ma, X., Norrie, T., Patil, N., Prasad, S., Young, C., Zhou, Z., Patterson, D.A.: Ten lessons from three generations shaped google's tpuv4i : Industrial product. In: 48th ACM/IEEE Annual International Symposium on Computer Architecture, ISCA 2021, Valencia, Spain, June 14-18, 2021. pp. 1–14. IEEE (2021)
- Jouppi, N.P., Young, C., Patil, N., Patterson, D.A., Agrawal, G., Bajwa, R., Bates, S., Bhatia, S., Boden, N., Borchers, A., Boyle, R., Cantin, P., Chao, C., Clark, C., Coriell, J., Daley, M., Dau, M., Dean, J., Gelb, B., Ghaemmaghami, T.V., Gottipati, R., Gulland, W., Hagmann, R., Ho, C.R., Hogberg, D., Hu, J., Hundt, R., Hurt, D., Ibarz, J., Jaffey, A., Jaworski, A., Kaplan, A., Khaitan, H., Killebrew, D., Koch, A., Kumar, N., Lacy, S., Laudon, J., Law, J., Le, D., Leary, C., Liu, Z., Lucke, K., Lundin, A., MacKean, G., Maggiore, A., Mahony, M., Miller, K., Nagarajan, R., Narayanaswami, R., Ni, R., Nix, K., Norrie, T., Omernick, M., Penukonda, N., Phelps, A., Ross, J., Ross, M., Salek, A., Samadiani, E., Severn, C., Sizikov, G., Snelham, M., Souter, J., Steinberg, D., Swing, A., Tan, M., Thorson, G., Tian, B., Toma, H., Tuttle, E., Vasudevan, V., Walter, R., Wang, W., Wilcox, E., Yoon, D.H.: In-datacenter performance analysis of a tensor processing unit. In: Proceedings of the 44th Annual International Symposium on Computer Architecture, ISCA 2017, Toronto, ON, Canada, June 24-28, 2017. pp. 1–12. ACM (2017)
- Kingma, D.P., Ba, J.: Adam: A method for stochastic optimization. In: 3rd International Conference on Learning Representations, ICLR 2015, San Diego, CA, USA, May 7-9, 2015, Conference Track Proceedings (2015)
- Kokkinos, I.: Ubernet: Training a universal convolutional neural network for low-, mid-, and high-level vision using diverse datasets and limited memory. In: 2017 IEEE Conference on Computer Vision and Pattern Recognition, CVPR 2017, Honolulu, HI, USA, July 21-26, 2017. pp. 5454–5463. IEEE Computer Society (2017)
- Krizhevsky, A.: Learning multiple layers of features from tiny images. Tech. rep. (2009)
- 22. Kung, H.T.: Why systolic architectures? Computer 15(1), 37-46 (1982)
- Li, S., Tan, M., Pang, R., Li, A., Cheng, L., Le, Q.V., Jouppi, N.P.: Searching for fast model families on datacenter accelerators. In: IEEE Conference on Computer Vision and Pattern Recognition, CVPR 2021, virtual, June 19-25, 2021. pp. 8085– 8095. Computer Vision Foundation / IEEE (2021)
- Liu, C., Zoph, B., Neumann, M., Shlens, J., Hua, W., Li, L., Fei-Fei, L., Yuille, A.L., Huang, J., Murphy, K.: Progressive neural architecture search. In: Computer Vision - ECCV 2018 - 15th European Conference, Munich, Germany, September 8-14, 2018, Proceedings, Part I. Lecture Notes in Computer Science, vol. 11205, pp. 19–35. Springer (2018)
- Liu, H., Simonyan, K., Yang, Y.: DARTS: differentiable architecture search. In: 7th International Conference on Learning Representations, ICLR 2019, New Orleans, LA, USA, May 6-9, 2019. OpenReview.net (2019)

17

- 26. Marchisio, A., Massa, A., Mrazek, V., Bussolino, B., Martina, M., Shafique, M.: Nascaps: A framework for neural architecture search to optimize the accuracy and hardware efficiency of convolutional capsule networks. In: IEEE/ACM International Conference On Computer Aided Design, ICCAD 2020, San Diego, CA, USA, November 2-5, 2020. pp. 114:1–114:9. IEEE (2020)
- Nayman, N., Noy, A., Ridnik, T., Friedman, I., Jin, R., Zelnik-Manor, L.: XNAS: neural architecture search with expert advice. In: Advances in Neural Information Processing Systems 32: Annual Conference on Neural Information Processing Systems 2019, NeurIPS 2019, December. pp. 1975–1985 (2019)
- Pham, H., Guan, M.Y., Zoph, B., Le, Q.V., Dean, J.: Efficient neural architecture search via parameter sharing. In: Proceedings of the 35th International Conference on Machine Learning, ICML 2018, Stockholmsmässan, Stockholm, Sweden, July 10-15, 2018. Proceedings of Machine Learning Research, vol. 80, pp. 4092–4101. PMLR (2018)
- Real, E., Aggarwal, A., Huang, Y., Le, Q.V.: Regularized evolution for image classifier architecture search. In: The Thirty-Third AAAI Conference on Artificial Intelligence, AAAI 2019, The Thirty-First Innovative Applications of Artificial Intelligence Conference, IAAI 2019, The Ninth AAAI Symposium on Educational Advances in Artificial Intelligence, EAAI 2019, Honolulu, Hawaii, USA, January 27 February 1, 2019. pp. 4780–4789. AAAI Press (2019)
- 30. Samajdar, A., Joseph, J.M., Zhu, Y., Whatmough, P.N., Mattina, M., Krishna, T.: A systematic methodology for characterizing scalability of DNN accelerators using scale-sim. In: IEEE International Symposium on Performance Analysis of Systems and Software, ISPASS 2020, Boston, MA, USA, August 23-25, 2020. pp. 58–68. IEEE (2020)
- Sandler, M., Howard, A.G., Zhu, M., Zhmoginov, A., Chen, L.: Mobilenetv2: Inverted residuals and linear bottlenecks. In: 2018 IEEE Conference on Computer Vision and Pattern Recognition, CVPR 2018, Salt Lake City, UT, USA, June 18-22, 2018. pp. 4510–4520. Computer Vision Foundation / IEEE Computer Society (2018)
- 32. Smithson, S.C., Yang, G., Gross, W.J., Meyer, B.H.: Neural networks designing neural networks: multi-objective hyper-parameter optimization. In: Proceedings of the 35th International Conference on Computer-Aided Design, ICCAD 2016, Austin, TX, USA, November 7-10, 2016. p. 104. ACM (2016)
- 33. Stamoulis, D., Ding, R., Wang, D., Lymberopoulos, D., Priyantha, B., Liu, J., Marculescu, D.: Single-path NAS: designing hardware-efficient convnets in less than 4 hours. In: Machine Learning and Knowledge Discovery in Databases - European Conference, ECML PKDD 2019, Würzburg, Germany, September 16-20, 2019, Proceedings, Part II. Lecture Notes in Computer Science, vol. 11907, pp. 481–497. Springer (2019)
- 34. Tan, M., Chen, B., Pang, R., Vasudevan, V., Sandler, M., Howard, A., Le, Q.V.: Mnasnet: Platform-aware neural architecture search for mobile. In: IEEE Conference on Computer Vision and Pattern Recognition, CVPR 2019, Long Beach, CA, USA, June 16-20, 2019. pp. 2820–2828. Computer Vision Foundation / IEEE (2019)
- 35. Wan, A., Dai, X., Zhang, P., He, Z., Tian, Y., Xie, S., Wu, B., Yu, M., Xu, T., Chen, K., Vajda, P., Gonzalez, J.E.: Fbnetv2: Differentiable neural architecture search for spatial and channel dimensions. In: 2020 IEEE/CVF Conference on Computer Vision and Pattern Recognition, CVPR 2020, Seattle, WA, USA, June 13-19, 2020. pp. 12962–12971. Computer Vision Foundation / IEEE (2020)

- 18 A. C. Yüzügüler et al.
- Williams, S., Waterman, A., Patterson, D.A.: Roofline: an insightful visual performance model for multicore architectures. Commun. ACM 52(4), 65–76 (2009)
- 37. Wu, B., Dai, X., Zhang, P., Wang, Y., Sun, F., Wu, Y., Tian, Y., Vajda, P., Jia, Y., Keutzer, K.: Fbnet: Hardware-aware efficient convnet design via differentiable neural architecture search. In: IEEE Conference on Computer Vision and Pattern Recognition, CVPR 2019, Long Beach, CA, USA, June 16-20, 2019. pp. 10734–10742. Computer Vision Foundation / IEEE (2019)
- Xie, S., Zheng, H., Liu, C., Lin, L.: SNAS: stochastic neural architecture search. In: 7th International Conference on Learning Representations, ICLR 2019, New Orleans, LA, USA, May 6-9, 2019. OpenReview.net (2019)
- Xiong, Y., Liu, H., Gupta, S., Akin, B., Bender, G., Wang, Y., Kindermans, P., Tan, M., Singh, V., Chen, B.: Mobiledets: Searching for object detection architectures for mobile accelerators. In: IEEE Conference on Computer Vision and Pattern Recognition, CVPR 2021, virtual, June 19-25, 2021. pp. 3825–3834. Computer Vision Foundation / IEEE (2021)
- 40. Xu, Y., Xie, L., Zhang, X., Chen, X., Qi, G., Tian, Q., Xiong, H.: PC-DARTS: partial channel connections for memory-efficient architecture search. In: 8th International Conference on Learning Representations, ICLR 2020, Addis Ababa, Ethiopia, April 26-30, 2020. OpenReview.net (2020)
- Yang, T., Howard, A.G., Chen, B., Zhang, X., Go, A., Sandler, M., Sze, V., Adam, H.: Netadapt: Platform-aware neural network adaptation for mobile applications. In: Computer Vision - ECCV 2018 - 15th European Conference, Munich, Germany, September 8-14, 2018, Proceedings, Part X. Lecture Notes in Computer Science, vol. 11214, pp. 289–304. Springer (2018)
- Zhang, L.L., Yang, Y., Jiang, Y., Zhu, W., Liu, Y.: Fast hardware-aware neural architecture search. In: 2020 IEEE/CVF Conference on Computer Vision and Pattern Recognition, CVPR Workshops 2020, Seattle, WA, USA, June 14-19, 2020. pp. 2959–2967. Computer Vision Foundation / IEEE (2020)
- Zitzler, E., Thiele, L.: Multiobjective evolutionary algorithms: a comparative case study and the strength pareto approach. IEEE Trans. Evol. Comput. 3(4), 257–271 (1999)
- 44. Zoph, B., Le, Q.V.: Neural architecture search with reinforcement learning. In: 5th International Conference on Learning Representations, ICLR 2017, Toulon, France, April 24-26, 2017, Conference Track Proceedings. OpenReview.net (2017)
- 45. Zoph, B., Vasudevan, V., Shlens, J., Le, Q.V.: Learning transferable architectures for scalable image recognition. In: 2018 IEEE Conference on Computer Vision and Pattern Recognition, CVPR 2018, Salt Lake City, UT, USA, June 18-22, 2018. pp. 8697–8710. Computer Vision Foundation / IEEE Computer Society (2018)